





# Welcome to the friend of the family

"Not without my family" – that was the inner drive for our company founder, Arist Dethleffs, to invent the "camper car". He wanted to promote his family business without leaving his family behind.

This family ethos still informs our daily work to this day. Our overarching goal is to make holidays in a Dethleffs a unique experience on wheels. With this in mind, Dethleffs is always your reliable and fair partner.

The following symbols refer you to further information!



www.dethleffs.co.uk



Motorhomes Technical Information 2022



This item is an Original Dethleffs Accessory



Video available online

www.dethleffs-original-zubehoer.com

Stay up to date with us on Social Media:









**Technical changes subject to change, errors excepted.** Please note that the pictures in this brochure may show alternative designs or options that are available at extra cost. Detailed information about specifications and equipment can be found in the technical information. Colour deviations due to the printing process are also possible.

Please note that some of the pictures on the following pages show alternative options, which are subject to an additional charge.

# The invention of the "camper car" – a love story!





As a junior manager in his father's whip and bridle factory, Arist Dethleffs was often away on business trips for weeks on end. He missed his family so much during these times that he promptly invented the "camper car" in 1931 – the first caravan in Germany. This devoted family man thus not only invented, but then also pioneered a completely new form of travel, which remains extremely popular today.

The Dethleffs family and their vehicle/ trailer combination aroused curiosity and interest wherever they went. And so Arist soon began returning from his travels with orders for camper cars, which he manufactured in a small garage on the company premises.

The startup quickly picked up speed and left the small garage to become a separate division that focused exclusively on building caravans. Caravanning soon established itself as an entire movement in its own right.



Learn more about the anniversary of caravanning, company milestones, customer stories, our "Win back the full purchase price" competition and other campaigns at: 90years.dethleffs.com



### We do "Quaravanning".



Experience the production of our caravans and motorhomes live! Information on our factory tours is available at www.dethleffs.co.uk/the-company/factory-visit/

Actually, at Dethleffs the word "caravanning" should really begin with a "Q" because our vehicles are the perfect manifestation of our quality standards – based on almost a century of experience. We have embodied the pioneering spirit of our founder Arist Dethleffs for 90 years and devote all of our energy to building the best recreational vehicles of their time. We stay true to our values and focus on what really matters:

#### Quality is in our DNA

- Optimised manufacturing processes based on the highest quality standards
- Precision and craftsmanship by largely self-trained specialists
- Exclusive use of high-quality components and materials

#### **Rethinking responsibility**

- Skilled specialists in all trades
- In-house training (one of the largest training companies in the region)
- Continuous further training

### Staying ahead through outstanding service

- Reliability and safety thanks to our large service and dealer network
- With more than 350 dealers and service partners throughout Europe, help is always close at hand when needed
- State-of-the-art spare parts warehouse
- 18,500 spare parts permanently available
- 93% of dealer orders are fulfilled within three days
- Regular workshop training ensures that our dealers are up to date with the latest knowledge



High-quality products, "Made in Germany" at Dethleffs in Isny (Allgäu). We operate one of Europe's most advanced production facilities for recreational vehicles



### Index

#### **GLOBEBUS**

Perfect for trips along narrow city streets or winding mountain roads. **Page 12** 



## 90

### **JUST 90**

Just all you need: all the essentials for relaxed adventures are already on board.

Page 22



#### **TREND**

Our bestseller! 3 body types, 19 models – everyone will find their ideal model. The ideal upgrade or entry into the world of motorhomes!

Page 32



#### **ESPRIT**

The Esprit combines expressive, modern design with premium comfort, all year round.

Page 74



The Dethleffs advantage 116

Dethleffs Original Accessories 118

#### **ALPA**

Motorhomes designed for "adventurous couples" with a generous amount of space and comfort – for all seasons.

Page 84



#### **GLOBETROTTER XLI**

Experience dynamic luxury! Enjoy safe, active driving in all conditions. And, of course, it is completely winterproof.

Page 94



#### **PULSE**

Enjoy a cutting-edge motorhome experience with atmospheric lighting and a large payload.

Page 52



#### **GLOBETROTTER XXL A**

Pure luxury on an Iveco Daily chassis with rear-wheel drive. Top specification with unrivalled space and a winterproof double floor.

Page 104





### **PULSE CLASSIC 90**

The anniversary model of the Pulse! As a low-profile model with a chic, independent interior design and our extensive "Ready to Go" anniversary package.

Page 62



### Want to learn more about Dethleffs?

Then sign up for our newsletter today! Discover details of our new products, travel tips & tricks from professionals as well as all our latest promotions and competitions.



www.dethleffs.co.uk/newsletter



# Digital new products show with panoramic 360-degree views.

- + Move freely through our digital trade fair
- + Detailed 360° exterior views
- + Interior and details with 360° interior views

Simply go to this web address:

www.dethleffs.co.uk/ digital-new-products-show





# Base vehicles at Dethleffs

## The driving force for unique travel experiences

The best-selling base vehicle for leisure vehicles is the Fiat Ducato. In 1983, Dethleffs was the first company in the leisure vehicle industry to recognise the potential of the new chassis with its front-wheel drive – and used it as the chassis for the newly launched Dethleffs Pirate.

Today, the Fiat Ducato serves as the reliable base vehicle for most Dethleffs models. Exceptions are the large Globetrotter XXL A, which is powered by the robust Iveco Daily chassis. We have compared the most important technical features and equipment for you in the adjacent table.

Assistance systems for additional comfort and safety Our range of driver assistance systems has grown enormously for the 2022 model year. On the right you will find an overview of the current options.



Further information about the base vehicles can be found at: www.dethleffs.co.uk





г:	_	4			_	_	4	_
Fi	А		I)	ш	(	a	ш	()
	9		$\boldsymbol{\smile}$	J	•	J	•	$\mathbf{\circ}$

Engine	2.2 l Multijet 3 120 hp (88 kW) – 180 hp (132 kW)			
Emission standard	Euro 6d-Final / EURO VI-D (depending on model)			
Drive	Front-wheel drive			
Permitted total weight	3,500 – 4,500 kg <sup>*</sup> (depending on model)			
Towing capacity braked (unbraked)	2,000 kg (750 kg)			
Standard specification	Cab air-conditioning, cruise control, electric adjustable and heated mirrors, driver and passenger airbag, ESP			
Special features	Optional hydraulic seats (Esprit, Alpa and XLI)			
Base vehicle for series	Globebus, Just90, Trend, Pulse, Pulse Classic 90, Esprit, Alpa (some models), XLI			

<sup>\*</sup>The maximum figures listed here are generally only achievable in conjunction with optional extras that are subject to an extra charge

### **IVECO**



3.0 l JTD 180 hp (132 kW) – 210 hp (154 kW)

EURO VI-D

Rear-wheel drive with twin axle

6,700 kg - 7,200 kg\*

3,500 kg (750 kg)

Cab climate control, cruise control, electric adjustable and heated mirrors, driver and passenger airbag, ESP

Hydraulic seat suspension

Alpa A 9820-2, XXL A

### Assistance systems at a glance

Driver assistance systems from the passenger car sector are finding their way into the motorhome sector. They provide additional safety and comfort when travelling. Here are the most important ones:



#### **Crosswind Assist**

In strong crosswinds, the vehicle is kept safely on track via gentle braking interventions



#### **Trailer Stability Programme**

Detects the rocking movements of a trailer and corrects these dangerous oscillations by reducing the torque and/or braking individual wheels



#### **Post-collision braking**

Activates the brakes after an accident to avoid the risk of another collision



#### **Lane Keep Assist**

Prevents the driver from unintentionally leaving the lane via an acoustic or haptic warning signal



#### Rain sensor

Automatically activates the windshield wipers when there is moisture on the windshield



#### **Intelligent Speed Assist**

Detects speed limits and suggests a new speed setting for the driver



#### **Adaptive Cruise Control**

Controls the vehicle's speed to maintain a safe distance to the vehicle in front



#### **Autonomous Emergency Brake Assist**

Detects other road users in front of the vehicle and initiates emergency braking if there is a risk of collision



Which assistance systems are standard or optional on which base vehicles? Find out here: www.dethleffs.co.uk



## **GLOBEBUS** Highlights

and max. 150 kg distributed load

- + The van among motorhomes! With safe, agile handling
- + First-class insulation for the superstructure. Fully winterproof on request
- + Large L-shaped seating lounge with comfortable, ergonomically contoured cushions
- + Fully equipped kitchen with gas cooker, oven with grill Duplex, large fridge and sturdy countertop extension
- + Full bathroom with shower
- + Exclusive Gran Turismo Package (optional)



## Oasis of peace for world travellers



### Globebus Low Profile

The aerodynamically shaped cab hood reduces fuel consumption and can be equipped with a large, opening panoramic window, which allows extra light and air into the vehicle's interior. Underneath, you can relax in the L-shaped seating lounge.



### Globebus A Class

Motorhome royalty in a compact format! Its elegance makes the Globebus A Class a real eye-catcher - active driving, compact and excellent design. Travelling is a fantastic experience thanks to the huge panoramic windscreen and the spaciousness in the cab.

The practical pull-down bed with a width of 150 cm is fitted as standard and is extremely easy to set up.







Modern, handleless overhead locker doors with soft-close function

(2)

Large L-shaped seating lounge with free-standing table and ergonomically contoured cushions



Folding worktop extension – create extra space for cooking with one hand movement

### Pure relaxation



The practical single beds have a length of 195 cm. They can be quickly converted into a 200 x 155 cm sleeping area ·T/I6



The transverse double bed offers a generous 200 x 145 cm sleeping area. Like the single beds, it ensures perfect sleeping comfort thanks to a 150 mm-thick 7-zone mattress made of climate-regulating material · T/I1



The pull-down bed in the A Class models has a sleeping area with a width of 150 cm

### Refreshment



Talk about an optimal use of space! Simply swing the back panel over and the bath becomes a plastic-panelled shower cubicle • T/L1



The T/I 6 comes with a roomy, separate shower, an easy-to-access sink and lots of storage space • T/I 6

## Small but impressive!



There is enough space in the drawers and the kitchen base cabinet for all your supplies and utensils. Your crockery also has a home in the overhead lockers. • T/I 6



The worktop extension can be folded away very quickly when it is not needed. The 2-burner gas hob features an integrated piezo ignition. • T/I 6



Compact, yet packed everything you need – fully equipped kitchen with hot-water system, gas cooker, oven with grill Duplex, large drawers and fridge  $\circ$  T/I 6

### Plus factors

You can find the full specification for the GLOBEBUS models in the separate technical information or at www.dethleffs.co.uk/globebus



Comfortable captain seats with height/tilt adjustment and upholstered armrests



The seating lounge in the Low Profile model can be converted into a bed



Large rear garages with access from both sides and new, smooth-running twist/quickrelease latches



I: Coach-style mirrors for an optimal field of vision



Cruise control, cab air-conditioning, driver and passenger airbags and much more are included as standard



Handy: the extendable step for the bed can also be used as a storage compartment (T/I 1)



T/I: Prominent and safe integral rear lights with LED nighttime running lights

# Variety of choice



Experience the layouts in 360° here! Scan the code or visit: www.dethleffs.co.uk/globebus-360



Additional information can be found at: www.dethleffs.co.uk/globebus or in the separate technical information





Duke



Rosario Cherry



A synonym for comfortable travelling! Experience the Globebus Gran Turismo. Scan the code or visit:

www.dethleffs.co.uk/globebus



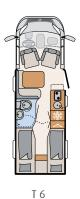




White (standard) Gran Turismo White Gran Turismo Grey



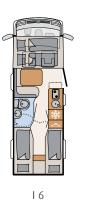
3 sleeping berths



3 sleeping berths



4 sleeping berths



10

4 sleeping berths

The indicated number of sleeping berths are maximum values and are partly only available with optional fittings.





## LIVING Just all you need



The new T 6762 dispenses with a fixed bed in in favour of a large pull-down bed. This layout creates a incredibly generous feeling of space with plenty of head/elbow room and a wonderfully spacious kitchen. • T 6762



The pull-down bed can be lowered a long way and offers a 200 x 150 cm sleeping area. • T 6762

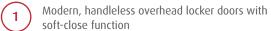


Four sleeping berths are also possible – move the pull-down bed bed to the middle position and convert the seating lounge into an extra bed.



The rear bathroom, which extends across the entire width of the vehicle, is simply spectacular. With separate shower and huge wardrobe. • T 6762





The side seat can accommodate a fifth folding seat with 3-point belt

The LED spotlights can be easily switched on and off with a slight touch of the hand (touch function)

#### SLEEPING

# Enjoy a good night's sleep!



Comfortable and practical: the queen bed is accessible from three sides •T 7052 DBL



Versatile sleeping arrangements: the comfortable single beds can also be easily combined to form a double bed •T 7052 EB



Electrically operated two-person pull-down bed above the seating lounge (option)

BATHROOM

# Freshen up for the day ahead



Space aplenty: the washroom and shower cubicle can be combined to form a large bathroom • T 7052 DBL



Bright and modern washroom with practical mirror that can be moved sideways, as well as numerous shelves and storage options  ${}^{\star}\text{T}\,7052~\text{DBL}$ 





Flexible rail system with hooks



Economical LED spotlights bathe the kitchen in bright light



The large window with fly screen and blackout blind provides ventilation

# Simply delicious







"Just start cooking" is the motto here. The 2-burner gas hob features a practical hinged cover and electric ignition

## Highlights of the JUST 90

You can find a complete overview of our "Ready to Go" Anniversary Package at www.dethleffs.co.uk/just90



Ergonomic, swivelling captain seats with integrated headrest, two armrests and height/tilt adjustment



Cab blinds protect against heat, cold and prying eyes



Light and airy: panoramic skylight (70 x 50 cm) above the seating lounge



Openable window in the cab hood for more light and air inside the vehicle



Real wood shower grid



70 cm-wide entrance door with window, central locking system and fly-screen door

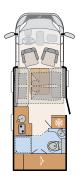




### White (standard)



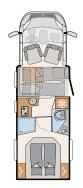
T 6752 DBL 5 sleeping berths



T 6762 4 sleeping berths




T 6812 EB 5 sleeping berths



T 7052 DBM





T 7052 DBL 5 sleeping berths



T 7052 EB 5 sleeping berths



T 7052 EBL 5 sleeping berths

The indicated number of sleeping berths are maximum values and are partly only available with optional fittings.



Experience the layouts in 360° here! Scan the code or visit:

www.dethleffs.co.uk/just90-360



Additional information can be found at: www.dethleffs.co.uk/just90 or in the separate technical information





### Relaxation is the Trend



The Trend Low Profile scores with excellent road-handling properties. This sporting impression is accentuated by the dynamic lines of the cab hood with large, opening window and the modern design. However, the Trend really steals the show when it comes to functionality. A standard feature is the Dethleffs drop chassis extension, which can accommodate extra-large rear garages with two-sided access and a maximum height of 115 cm.



### Trend A Class

Experience a magnificent holiday feeling at a great price. The Trend is equipped with everything that the successful Dethleffs range stands for - and of course with true "A Class" DNA: experience amazing comfort thanks to the large panoramic windscreen, generous space in the cab and also the standard pull-down bed, which offers outstanding comfort at 195 x 150 cm.







The harmonious "Light Moments" lighting composition creates an atmospheric lighting ambience

(2)

Large and comfortable L-shaped seating lounge with height-adjustable table as standard.



Quietly closing overhead locker doors thanks to soft-close technology

### Sweet dreams!



Sweet dreams are made of this: Dethleffs equips all fixed beds in their motorhomes with 15 cm-thick, 7-zone mattresses made of climate-regulating material. All single beds are at least 195 cm long and can be optionally converted into a large sleeping area \*T 7057 EBL



Queen beds offer easy access from three sides. Optionally, they are even height-adjustable  $\circ$  T 7057 DBM



Low Profile: if desired, with electric pull-down bed. Depending on the model, this makes one or two additional berths available at the press of a button (pull-down beds are fitted as standard in A Class models)

#### Wellness Oasis



Spacious bathroom that combines a fresh and modern design with outstanding functionality •1 7057 EB



Bright and modern washroom with practical mirror that can be moved sideways, as well as numerous shelves and storage options +1 7057 EB

### Cooking fun on wheels



Fully equipped kitchen with lots of storage space and plenty of room to conjure up tasty meals \*T 7057 EBL | La Rocca



So practical: Multiflex rail system with various integrated hooks



Space-saving 3-burner gas cooker •T 7057 DBM

#### Plus factors

You can find the full specification for the TREND models in the separate technical information or at www.dethleffs.co.uk/trend-ti



Ergonomic swivelling captain seats with armrests and integrated headrest



Lighting and 230 V socket in the rear garage



In DBL and EBL layouts, the transverse seating can be converted into a seat with safety belt



Breathable seven-zone mattresses made of climate-regulating material



The rear garages in the single-bed models are particularly tall and can be loaded via storage space flaps on both the left and right side



The AirPlus system avoids any condensation behind the lockers

# Variety of choice



Experience the layouts in 360° here! Scan the code or visit:

www.dethleffs.co.uk/trend-ti-360



Additional information can be found at: www.dethleffs.co.uk/trend-ti or in the separate technical information





Torcello



Gresso



La Rocca



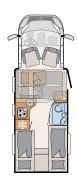
Virginia Oak





#### White (standard)

Titanium Silver Metallic



T 6717 EB

4 sleeping berths



T 6757 DBM

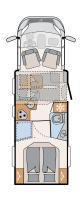
4 sleeping berths



T 6757 DBL 5 sleeping berths



5 sleeping berths



T 7057 DBM

5 sleeping berths




T 7057 DBL

5 sleeping berths



T 7057 EB

5 sleeping berths



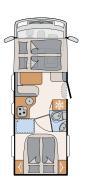
T 7057 EBL

5 sleeping berths



I 6717 EB

4 sleeping berths



I 6757 DBM

4 sleeping berths



I 6757 DBL 4 sleeping berths



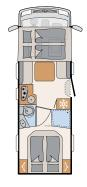
I 7017 EB

4 sleeping berths



I 7057 DBM

5 sleeping berths

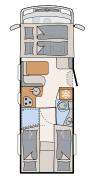


I 7057 DBL 4 sleeping berths



I 7057 EB

5 sleeping berths



I 7057 EBL 4 sleeping berths

The indicated number of sleeping berths are maximum values and are partly only available with optional fittings. L-shaped seating lounge is part of the optional Design package.





- + Perfect price / performance ratio
- + 142-litre fridge with large freezer compartment
- + 70 cm-wide entrance door with electric entrance step
- + High payload capacity. If desired, with approval for 6 passengers
- + Stepless living room floor



### The big friend of the family



The ideal model for families! Despite an overall length of only 651 cm, the A 5887 offers space for up to six people. Fold up the lower bunk bed and you have an enormous amount of storage space. • A 5887 | Gresso



Everybody at one table: besides the whole family, there is even room for a guest or two • A 7877-2 | Torcello





Stepless living room floor

U-shaped seating lounge with free-standing table for extra seating comfort (option for A 7877-2)



High-gloss overhead locker doors with soft-close technology

#### Bedtime



Enough space for cosy relaxation: rear bed with plenty of headroom and a 210 x 150/140 cm sleeping area • A 6977



The lower bed can be folded up to create a tall and very useful rear storage space that spans the entire width of the vehicle. · A 5887



The huge overcab bed (210 x 165 cm) is loved by children and adults alike

#### O sole mio ...






Family-friendly: large bathroom for the whole family with separate shower • A 7877-2

Variable bathroom! With one swivel, the compact bathroom becomes a separate shower cubicle • A 5887

### Cooking fun on wheels



Fully equipped kitchen with lots of storage space and plenty of room to conjure up tasty meals - A 7877-2 | La Rocca



Very practical: Multiflex rail system with various integrated hooks • A 7877-2



3-burner gas cooker with electric ignition

#### Plus factors

You can find the full specification for the TREND COACHBUILT models in the separate technical information or at www.dethleffs.co.uk/trend-a



The A 7877-2 model is winterproof thanks to the raised double floor, which can be partially loaded across the entire width of the vehicle. The complete water system is housed in this heated underfloor compartment and thus protected from frost



Helpful features: lighting and 230 V socket in the rear garage



Electrically heated and adjustable wing mirrors with blind-spot mirror



Cruise control, cab air-conditioning, driver and passenger airbags and much more are included as standard



The openable window in the coachbuilt model (right) provides additional daylight and fresh air



70 cm-wide entrance door with electric entrance step

# Variety of choice



Experience the layouts in 360° here! Scan the code or visit:

www.dethleffs.co.uk/trend-a-360



Additional information can be found at: www.dethleffs.co.uk/trend-a or in the separate technical information





Torcello











Gresso

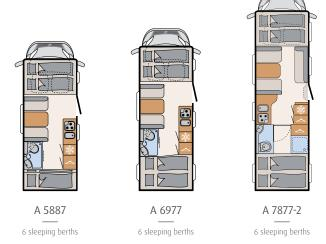
Virginia Oak





White (standard)

White (standard) (A 7877-2 with double floor)







#### Get in the mood. And out of the daily routine.



#### Pulse Low Profile

The design of the Pulse heralds a new era for the Dethleffs Low Profile models. The aerodynamic cabs with the new T-hood flow elegantly into the vehicle body, whose harmonious lines extend all the way to the newly designed rear.

All Low Profile layouts are available with the optional pull-down bed.



#### Pulse A Class

Travelling with the Pulse A Class is an adventure; this is ensured by the panoramic windscreen with its glorious view to the outside, as well as the optimally noise-insulated dashboard. The exterior has been totally revamped and embodies a new Dethleffs design language, which not only looks beautiful but also harbours many practical benefits.

The XL pull-down bed is fitted as standard – with an elastic 3D bed frame whose degree of hardness can be adjusted. The high-quality mattress is made of climate-regulating material.





(1)

A living area without steps or ledges – thanks to the IsoProtect comfort floor



The harmonious "Light Moments" lighting system provides a unique ambience



Unobstructed lines of sight create an especially generous sense of space in models with a seating lounge

SLEEPING

#### Slow your Pulse



The enormously wide (160 cm) and height-adjustable queen bed is comfortably accessible from three sides. On both sides there are tall wardrobes as well as shelves that are ideal for smaller items such as spectacles or handkerchiefs. In addition, the compartments are equipped with a 230 V or USB power outlet for mobile phones • T 7051 DBM



The single beds, which are over two metres long, are connected via the head board and can be optionally converted into a large sleeping area • T 7051 EB



Welcome storage space under the double bed. These beds are height-adjustable as standard in all DBM and DBL layouts • T 7051 DBM

## Large bathroom





Do you appreciate space and elbow room? You will get that here! The separate shower perfectly rounds of your personal spa!  $\circ$  T 7051 DBM

## Bon appétit



The functional kitchen flows smoothly into the lounge area  $\cdot$  1 7051 DBL



Dinner is served. For a larger work surface, simply cover the cooker and sink



Innovative gourmet kitchen with space for all your kitchen utensils. Everything can be conveniently stored in the practical drawers with soft-close technology  $\cdot$  T 7051 EB

#### Plus factors

You can find the full specification for the PULSE models in the separate technical information or at www.dethleffs.co.uk/pulse ......



The harmonious "Light Moments" lighting system illuminates the interior via four individually adjustable lighting levels – and creates a unique feel-good atmosphere



The Low Profile model is optionally available with a pull-down bed (headroom under bed: 190 cm)



160 cm-wide, height-adjustable double bed lets you make optimum use of the rear garage



The innovative Maxi-Flex overhead locker architecture creates additional headroom and a generous feeling of spaciousness



Beautifully designed bench panelling with room-divider function

# Variety of choice



Experience the layouts in 360° here! Scan the code or visit: www.dethleffs.co.uk/pulse-360




Additional information can be found at: **www.dethleffs.co.uk/pulse** or in the separate technical information



Beat





Rosario Cherry



A synonym for comfortable travelling! Experience the Pulse Gran Turismo. Scan the code or visit: www.dethleffs.co.uk/pulse





I 7051 DBL

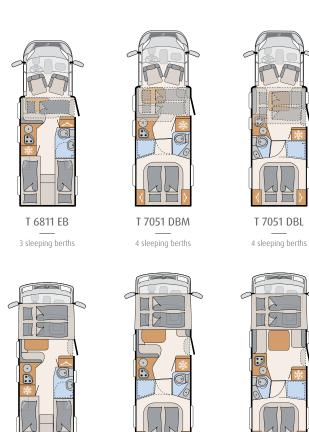
4 sleeping berths

I 7051 EB

4 sleeping berths

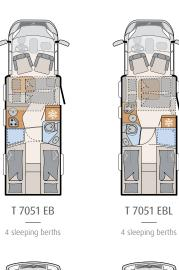


White (standard) Gran Turismo White Gran Turismo Black



I 7051 DBM

4 sleeping berths





The indicated number of sleeping berths are maximum values and are partly only available with optional fittings.

I 6811 EB

4 sleeping berths

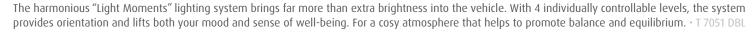




#### LIVING

### Feel good in an elegant and timeless ambience





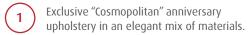






The right lighting mood for every situation







The seating lounge creates a particularly generous sense of space. The table can be folded and moved to create a wider passageway.

The window in the cab hood (standard equipment) allows light and air into the interior

SLEEPING

## Enjoy a good night's sleep!



The "Light Moments" lighting system also creates a cosily safe feeling in the bedroom. The 160 cm-wide double bed is height-adjustable • T 7051 DBL



The single beds offer comfortable access without disturbing your partner. They can be easily converted into a large sleeping area with an additional upholstery module. •T 7051 EB



Create two extra berths at the touch of a button! The electrically retractable pull-down bed offers a 200 x 140 cm sleeping area and disappears completely under the roof during the day. ∙T 7051 EB

### Freshen up for the day ahead



It's all there: mirror cabinet, toothbrush holder, soap dish, an integrated toilet paper holder and plenty of storage space •T 7051 DBL



By positioning the door accordingly, the washroom and shower become a large, open-plan bathroom that is visually separated from the living room – with plenty of elbow room. • T 7051 DBL



Separate shower cubicle with backlit shower fittings •T 7051 DBL

#### COOKING Simply delicious



The spacious drawers with soft-close mechanisms offer plenty of room for pots and pans  $\cdot$  T 7051 DBM







Only uncover as many cooking zones as you need – use the others as an extended work surface.



- 142-litre fridge/freezer combination with AES automatic energy system fitted as standard. The system automatically switches to the best available energy source (gas, 230 V, 12 V).
- The 3-burner gas cooker can be covered asymmetrically to create a larger work area
- The large drawers are equipped with a soft-close function.

#### PULSE CLASSIC 90 Highlights

You can find a complete overview of our "Ready to Go" Anniversary Package at www.dethleffs.co.uk/pulse-classic90



Cab blinds protect against heat, cold and prying eyes



The harmonious "Light Moments" lighting system creates a unique ambience



The openable window in the cab hood allows more light and air into the vehicle



Automatic cab climate control, leather steering wheel, dashboard with aluminium trim and much



Sturdy, double-glazed flush-fitting windows with integrated blackout and mosquito blinds



DAB+ moniceiver with 7" touch display and steering-wheel controls (includes wireless Apple CarPlay and Android Auto)



Get that "open-sky" feeling thanks to the large, opening skylight (70 x 50 cm)



Simply cool: 16" alloy wheels





#### Grey/White (standard)



T 7051 DBM 5 sleeping berths



T 7051 DBL 5 sleeping berths



T 7051 EB 5 sleeping berths



T 7051 EBL 5 sleeping berths

The indicated number of sleeping berths are maximum values and are partly only available with optional fittings.



Experience the layouts in 360° here! Scan the code or visit: www.dethleffs.co.uk/ pulseclassic90-360



Additional information can be found at: www.dethleffs.co.uk/pulse-classic90 or in the separate technical information





## Double-floor technology for enjoyable winter camping

Winter camping is becoming increasingly popular. In order to be able to really enjoy the mobile experience even in the icy cold, there are a few things to consider, which we have summarised via the following link. An important prerequisite here is the right vehicle technology. Dethleffs has many years of expertise in this area and delivers innovative solutions such as the Dethleffs winter comfort packages, which allow even traditional motorhomes to be made winterproof.

By contrast, the real winter specialists in the Dethleffs model range have their own category: the double-floor vehicles. They feature a kind of "heated cellar", in which

the entire water installation and important on-board equipment is housed with frost protection. As a positive side effect, the living room floor is kept at a pleasant temperature, which ensures a homely feeling, even when things get frosty outside. Furthermore, the double floor also offers additional, highly usable storage space for bulky luggage and sports equipment such as skis.

On the following pages you can get acquainted with our "winter specialists" with double-floor technology: Alpa, Esprit, Globetrotter XLI and Globetrotter XXL A.

#### Highlights of our PREMIUM-CLASS VEHICLES

- Excellent living comfort in every season
- + Fully winterproof even in snow and ice thanks to double-floor technology
- + Additional, highly usable storage space inside the double floor
- Generously dimensioned
- **Exclusive specification**
- + Maximum durability thanks to the Lifetime Plus body construction





## On holiday at last!



The alternative: furniture in the cab instead of a pull-down bed! This creates an even greater sense of spaciousness and more headroom – as well as additional storage options (optional)



High-quality SKA captain seats are fitted as standard. As an option, hydraulic seats can be selected – to completely eliminate vibrations and bumps from the road surface. They can also be combined with seat heating and ventilation



Feel good all year round regardless of the season, thanks to the heated, multifunctional double floor



Atmospheric ambience is provided by the "Light Moments" lighting system

Spacious and extremely comfortable L-shaped seating lounge – shown here with the optional Rubino genuine leather upholstery

Spa Sw

Space for a 32" flat-screen TV with extendable and swivelling mount (option)

### The dream factory



This is peak comfort. The queen bed with standard dimensions of 200 x 160 cm is accessible from three sides – and low enough to make getting in and out a breeze. Tall wardrobes are located on both the left and right side • 7150-2 DBM



Maximum sleeping comfort: the pull-down beds in the A Class offer a large 200 x 150 cm sleeping area with electrical operation as standard



Ideal dimensions even for taller campers! The single beds are at least 215 cm long and 80 cm wide

### Mobile Luxury Oasis



High-quality materials and workmanship also lend the bathroom a touch of luxury



The large shower cubicle in a modern design and ambient lighting create an optimum feeling of well-being

## Culinary delight



Abundant storage space is provided thanks to the large drawers which lock automatically when driving. The cooker hood removes unpleasant odours from the vehicle's interior



177-litre fridge / freezer combination with oven can be opened from both sides



#### Plus factors

You can find the full specification for the ESPRIT models in the separate technical information or at www.dethleffs.co.uk/esprit



Count the stars at night. Large skylight above the bed in the sleeping area (option, GT package)



Comfortable SKA hydraulic captain seats including seat ventilation and heating (option)



Enormous rear garage that can be loaded from both sides



Frost-proof – thanks to the heated double floor with plenty of storage space and through-loading facility



The high-gloss overhead lockers are equipped with a soft-close function and are indirectly illuminated



The harmonious "Light Moments" lighting system creates a unique ambience inside the vehicle



Dethleffs Lifetime-Plus: GRP-clad, wood-free underfloor, side walls with PU strips and XPS insulation



Well-insulated and secure: automotive flush-fitting windows

# Variety of choice



Experience the layouts in 360° here! Scan the code or visit: www.dethleffs.co.uk/esprit-360



Additional information can be found at: www.dethleffs.co.uk/esprit or in the separate technical information



Kari




Nubia



Rubino (real leather, option)



Noce Nagano



Individual (real leather, option)







White (standard) Gran Turismo White Gran Turismo Grey



I 7150-2 DBM

5 sleeping berths



I 7150-2 DBL

4 sleeping berths



I 7150-2 EB

5 sleeping berths



I 7150-2 EBL

4 sleeping berths



#### **ALPA Highlights**

- + Huge panoramic U-shaped seating lounge with plenty of space to enjoy meals and relax
- + Winterproof: heated double floor with frost-protected water system
- + Large, spacious rear garage with access from both sides and one-hand operation. 250 kg distributed load possible. Can also be optionally loaded from the rear.
- + Hot-water heating included as standard
- + Large bathroom and dressing area

Extremely **comfortable single beds** in both the coachbuilt and A Class models!



NEW
The compact Alpa
6820-2 is now also
available as an
A Class model!

Durable LifeTime-Plus bodywork construction with wood-free, GRP-clad underfloor, side walls with PU strips and XPS insulation





## The most comfortable apartment on wheels



Relaxing while watching TV, enjoying a glass of wine together or inviting friends over for dinner? The huge panoramic U-shaped seating lounge becomes the focal point for cosy relaxation  $\cdot$  A 7820-2 | Skylight (option)



A new kind of lighting system creates an atmospheric ambience by indirectly illuminating the wall and floor elements  $\cdot$  A 7820-2 | Amaro





Even the shortest Alpa shines thanks to a huge U-shaped seating lounge and plenty of elbow room

(2)

If desired, two additional seats with 3-point safety belts can be provided on the bench seats



The generous space in front of the kitchen is a special feature of the Alpa

#### Dreamlike comfort

A comfortable single bed – also in the A Class! In this case, as an electrically adjustable pull-down bed that can be lowered far enough to make access a breeze.

· 17820-2





The overcab bed can be easily reached via the fold-away step. Practical: the wooden sliding door separates the living room from the driver's cab • A 7820-2

## Start your day refreshed



The separate shower cubicle with plexiglass doors promises plenty of elbow room



Your daily spa with an abundance of daylight and outstanding comfort

#### Gourmet cuisine on the road



Welcome to the premium class: exclusive GourmetPlus kitchen with large drawers and XXL fridge / freezer combination • A 7820-2



Large kitchen with 3-burner gas hob with rail system and central locking system (automatic locking when the engine starts)



Professional gas hob with high-performance burners and glass-coated steel surface

#### Plus factors

You can find the full specification for the ALPA models in the separate technical information or at www.dethleffs.co.uk/alpa



Large 32-inch TV (optional)



Feel-good moments – thanks to the new ambient lighting that accentuates the wall and floor elements



Plenty of storage space and a sturdy partition between the living room and cab (coachbuilt models)



Frost-proof – thanks to the heated double floor with plenty of storage space



Even more travelling comfort: SKA hydraulic seats including seat heating and ventilation (option for A Class models)



Huge rear garage for transporting bulky holiday luggage, etc. With two storage space flaps as standard



Rear storage space flap (option) for transporting long items

# Variety of choice



Experience the layouts in 360° here! Scan the code or visit: www.dethleffs.co.uk/alpa-360



Additional information can be found at: www.dethleffs.co.uk/alpa or in the separate technical information



Amaro



Goa



Skylight (real leather, option)









Virginia Oak



Individual (real leather, option)







Titanium Silver Metallic White (standard) Titanium Silver Metallic (Iveco)



Alpa I 6820-2 4 sleeping berths



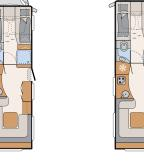
Grand Alpa I 7820-2 4 sleeping berths



Alpa A 6820-2

4 sleeping berths





Grand Alpa A 7820-2 4 sleeping berths



Grand Alpa Plus A 9820-2

4 sleeping berths

The indicated number of sleeping berths are maximum values and are partly only available with optional fittings.





## All the perfect details in one model





The attractive sideboard is a multifunctional all-rounder that offers additional, extremely practical storage space. The bottom drawer with upholstered top can be used as a foot rest, step or an additional seat for quests.

Need an additional seat for the journey? A sturdy folding seat with 3-point safety belt is already integrated into the optional transverse seating. • I 7850-2 EB | Melia





The XLI offers every imaginable multimedia component – including a large 32-inch TV above the sideboard (option)



The lavishly tailored Collin leather upholstery (option) lends the interior additional exclusivity

## More space for sweet dreams



Electrically adjustable pull-down bed (200 x 150 cm sleeping area) with high-quality mattress





In the bedrooms, the beds are equipped with high-quality, 150 mm-thick seven-zone mattresses made of climate-regulating material on specially adapted wooden slatted bed frames.



#### Wellness on Wheels



Typical XLI: the spacious bathroom with plenty of elbow room can be completely separated from the living room. If desired, either a ceramic toilet or a macerator toilet with a large waste tank can be ordered.



Recessed sink with metal tap



There is also plenty of space in the separate shower with backlit fittings.

#### GourmetPlus Kitchen



Large 177-litre fridge / freezer combination with oven. The doors can even be opened in either direction thanks to a double hinge!




Clear the air: powerful cooker-hood extractor with draught stopper



A haptic delight: the easy-care mineral worktop



Ideal storage: the large apothecary-style drawer



Plenty of cooking fun! The GourmetPlus kitchen brings together everything you need to cook up a storm. With plenty of elbow room and storage space to boot! The drawers are automatically locked when the engine is started

#### Plus factors

The XLI offers an enormous range of exciting equipment and customisation options. Here are just a few examples:

A complete overview with detailed information can be found at: www.dethleffs.co.uk/xli



70 cm-wide door with window, central locking system and electric closing aid



Enjoy prolonged self-sufficiency thanks to the latest lithium-ion technology with 1600 W or 3000 W power output (option)



push to open! Innovative closing and opening mechanism without conventional handles - can be upgraded with a central locking system for all flaps on request



Stylish GRP rear section with firstclass insulation and elegantly integrated reversing camera and third brake light



Travel first class thanks to shock-absorbing hydraulic seats with a heated and ventilated seat surface (option)



Your digital control centre! View important vehicle data and control relevant consumers such as the fridge, heating or air-conditioning system via touchscreens on the dashboard, in the living room – or via the smartphone app

# Variety of choice



Experience the layouts in 360° here! Scan the code or visit: www.dethleffs.co.uk/xli-360



Additional information can be found at: www.dethleffs.co.uk/xli or in the separate technical information



Melia



Samir



Collin (real leather, option)



Amberes Oak



Individual (real leather, option)





White (standard) Silver



I 7850-2 DBM

4 sleeping berths



I 7850-2 EB

4 sleeping berths



#### **GLOBETROTTER XXL A Highlights**

- + Extraordinarily spacious with seemingly infinite storage and cargo possibilities.
- + Luxury captain seats with seat heating, hydraulic suspension, 3-way adjustment
- + Frost-proof, heated double floor. The radiant heat also serves as effective floor heating

**3.5 t** (braked)

- + Warm-water heating with heat exchanger for engine pre-heating
- + Long-lasting Lifetime Plus technology with 44 mm-thick wall structure
- + Extra self-sufficiency thanks to the large 150 Ah battery and 230-litre water tank



## Luxury with a visionary design



U-shaped lounge for convivial evenings: close the passageway to the cab and add an extra cushion to create a generous U-shaped seating lounge • A 9000-2



When another sleeping berth is needed the lounge can be quickly converted to a bed for two persons.



The cab can be separated from the living room by a wooden sliding door. Ideal to keep out the cold and heat – as well as unbidden guests, as the door can also be locked



- Picture shows the optional L-shaped seating lounge with free-standing table. A dinette with a table attached to the wall is fitted as standard.
- For entertainment lovers, a 32-inch TV can be lowered to viewing height (option)

The continuous, level floor in the living room is kept warm thanks to the heated raised floor. • A 9050-2

### Enjoy sweet dreams

In the bedrooms, the beds are equipped with high-quality, 150 mm-thick seven-zone mattresses made of climate-regulating material on specially adapted wooden slatted bed frames.



The single beds have dimensions of 200 x 80 or 195 x 80 cm. They can be converted into a huge sleeping area that stretches across the entire width of the vehicle. • A 9000-2



The alcove serves as a comfortable, separate sleeping area. At 215 x 150 cm, it is large enough even for taller people. The alcove can also be used as an extended storage space. It can be folded up for easy access to the cab.



Storage space is available in abundance. • A 9000-2

## An oasis of well-being



Large bathroom with unbeatable space and storage.



Spacious shower with plexiglass doors, rain shower and ambient lighting



Large mirrored cabinet, just like at home

## Gourmet cuisine



The kitchen boasts a range of practical and stylish solutions, such as the rail system.



The large drawers lock automatically when the engine is started



Big motorhome, big cooking fun! The Globetrotter XXL A offers an abundance of space and elbow room – in a befittingly exclusive design

### Plus factors

You can find the full specification for the GLOBETROTTER XXL A models in the separate technical information or at www.dethleffs.co.uk/xxla



The sturdy wooden sliding door keeps out cold, heat and uninvited guests



Ergonomic captain seats, multiadjustable, with seat heating and hydraulic suspension



Large 177-litre fridge / freezer combination with oven - the doors can be opened from both sides!



Durable, Lifetime-Plus bodywork construction without wood inserts! GRP-clad underfloor.



Winterproof double floor houses the frost-protected water system with 360 mm usable height and through-loading facility.



70 cm-wide habitation door with window, central locking system and electric closing aid

# Variety of choice



Experience the layouts in 360° here! Scan the code or visit: www.dethleffs.co.uk/xxla-360



Additional information can be found at: www.dethleffs.co.uk/xxla or in the separate technical information



Melia



Samir



Amberes Oak



Collin (real leather, option)



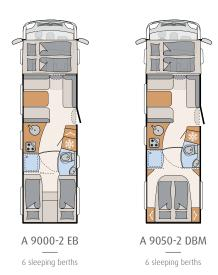
Individual (real leather, option)





White (standard)

White/Titansilver Metallic







## Bon voyage!

No matter which Dethleffs is right for you, all our vehicles focus on two things – ensuring your safety and comfort on the road, and that you will enjoy your travel companion for many years to come.

Which is why, for many years, we have made sure that you are always comfortable and safe during your travels with innovative ideas such as our proprietary SleepWell system, Airplus ventilation, Winter Comfort Packages and other clever components.

Our original accessories range also includes high-quality spare parts and clever accessories for caravanners.

Planning is everything, from the itinerary to the financing – thanks to our flexible financing plans, you can quickly and easily find an affordable new vehicle and enjoy maximum planning security. And our combined new-vehicle extended warranty gives you up to seven years of carefree caravanning pleasure.

So start your next travel adventure with us – we look forward to welcoming you to the Dethleffs family. And if you ever need help, our comprehensive dealer and service network is standing by to provide fast and straightforward assistance.

THE DETHLEFFS ADVANTAGE

## Experience makes the difference



Benefit from our 90 years of experience when you choose a Dethleffs.

Time and again you will discover an incredible number of details, small and large, which are testimony to our vast experience in the design and construction of leisure vehicles. Some you will only notice at second glance, others when you are actually travelling with your Dethleffs on holiday. Or in other words: when you really need them!

On this page you will find our range of solutions – born from practical experience, from campers for campers!



Visit us at **www.dethleffs.co.uk** and discover what makes a Dethleffs so special.



#### Sleep well

Your holiday won't be very enjoyable if you get up each morning feeling exhausted.

Which is why at Dethleffs we place special emphasis on sleeping comfort in our vehicles! We therefore provide seven-zone mattresses made of climate-regulating material for all fixed beds. Developed in Switzerland, this innovative, high-tech material is considered a milestone in foam technology thanks to its unique advantages. Combined with our ergonomic wooden slatted bed frames, we can guarantee outstanding comfort – all night long, all year round!



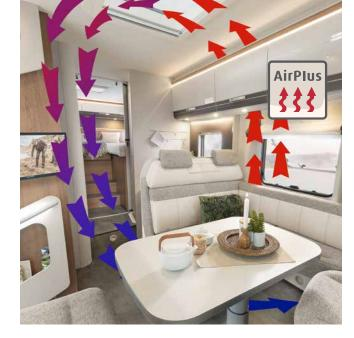
Online you will find more information about the Dethleffs SleepWell system. Simply visit: www.dethleffs.co.uk



#### Travel in comfort

Anyone who buys a motorhome plans to cover some serious miles with it. Driving for many hours at a time is the norm – after all, the journey is the destination!
Unfortunately, sitting down for long periods puts an extreme strain on our backs. It is therefore important to have a suitable seat that ergonomically supports the body while on the road.

With this in mind, Dethleffs provides premium, ergonomic captain seats for the driver and front passenger as standard. Individual adjustment options, armrests and an integrated headrest are also included at no extra cost. A Class models come with captain seats that include an integrated 3-point safety belt with optimal belt routing and maximum elbow room. Additional customisation options, including exclusive hydraulic seats, are available depending on the model.



#### Healthy indoor climate

Whenever warm air rapidly cools, moisture is the result – in a motorhome, this typically accumulates on the exterior wall when it is cold outside and warm and cosy inside – just as it should be!

The **AirPlus system** provides rear ventilation for the overhead lockers, which helps the air to circulate inside the caravan and prevents condensation from the outset. The result is healthy room air without mildew formation or mould spots.

**Forced ventilation** in the vehicle is required by law to prevent an excessive build-up of  $\mathrm{CO}_2$  in the living space. The Dethleffs engineers measure each model individually to determine the ideal number and distribution of ventilation points. While this approach is more complex than using a single, blanket calculation, it is worthwhile since it prevents too much fresh air from entering the vehicle, which can be especially unpleasant while driving.



#### Well protected

Small part - big effect!

Not all campsites, and certainly not all holiday destinations, can provide a constant voltage when your vehicle is connected to shore power. A sudden voltage spike is all it takes to destroy sensitive electronic equipment.

For this reason, all Dethleffs motorhomes come with pre-installed electrical blocks (EBL) with integrated overvoltage protection, which prevents such voltage spikes. A separate FI circuit breaker is also built in for your personal safety!



#### Durable


The biggest threat to any motorhome is the ingress of water inside the bodywork, which can seriously shorten the vehicle's service life. This was the case 90 years ago when Arist Dethleffs built his camper car and it remains true today. We know exactly what is required for a reliable superstructure design – and how this can be reliably implemented in the production process.

The result is our proven floor and bodywork construction with excellent insulation, which we have named "Lifetime".

It can be found in the superstructures of all our leisure vehicles and represents our promise of motorhomes with a long service life – backed up by a 6-year water ingress warranty\*!

<sup>\*</sup>The warranty is dependent on an annual water-ingress inspection at an approved workshop (subject to an additional charge)

## It's all on board. Dethleffs Original Accessories



Dethleffs Bike Carrier: safely transport your bike in the rear garage. The smart, lightweight Dethleffs Bike Carrier lets you stow your bikes safely and efficiently during the journey to your holiday destination



Life meets style – the fashionable Dethleffs hoodies, jackets and caps are a must for every camping ground. High-quality materials and chic designs ensure pleasant wearing comfort. Whether it suddenly gets cool in the evening or the day turns out warmer than expected – you are always perfectly equipped with the Dethleffs Lifestyle Collection. This stylish collection is rounded off by our Kids-Club products, which the little ones will simply love. All garments are embroidered with the Dethleffs logo – exclusively for our Dethleffs family.

#### SERVICE

Maximum comfort and safety – these are the right ingredients to make you feel completely relaxed in your home from home. We therefore offer a range of original accessories for your vehicle, all of which fit perfectly as ideal enhancements – from cuddly accessories to protective devices and ways to perfectly organise your motorhome.

From dashboard insulation to decorative trim, we make your caravanning experience unique and comfortable. You can easily order matching accessories from your dealer and have them retrofitted if necessary. Some items can also be ordered online and delivered directly to your home.

At **www.dethleffs-original-zubehoer.com** you will also find our online shop with exciting offers and promotions.





Dethleffs E-Connect – via the app you can conveniently view detailed vehicle information on your smartphone. Monitor tyre pressures, the correct orientation of your motorhome, the temperature in the fridge, and much more ...



Everything else you need while on holiday is available thanks to Dethleffs Original Accessories, which are tailored to your vehicle. Simply browse our catalogue at your Dethleffs dealer or online at **www.dethleffs-original-zubehoer.com** or order individual items directly from our new online shop at **www.shop.dethleffs.com** 

